


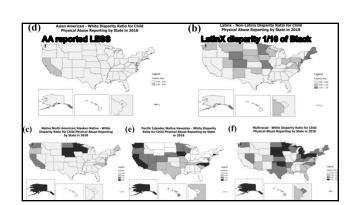


- I am a salaried employee of the Ray E. Helfer Society, as executive editor of *The Quarterly* Update
- I am not paid per-subscription or per new subscription
- Both selection of articles and commentary is, by necessity, editorial!









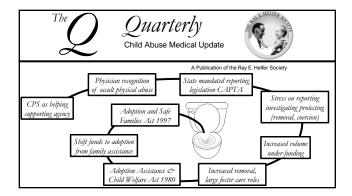










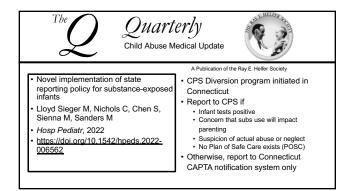













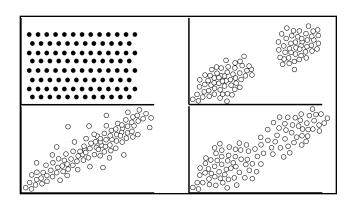


Black, younger mom, polysubs, cocaine, illegal


- Racial associations not statistical, BUT Black assn with Report, no POSC came close *p*=.078 Report, POSC
 White, med asst recovery +, polysubs, illegal drug
 Report, No POSC
 - Racial disproportion in Testing?
 - ?Progress with MJ in pregnancy?
 - Under-recognition of alcohol









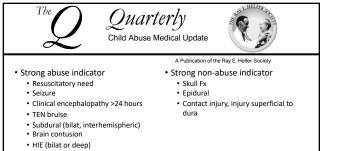










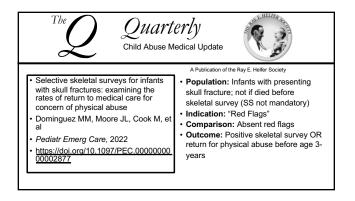



- Severe RH, retinoschisis

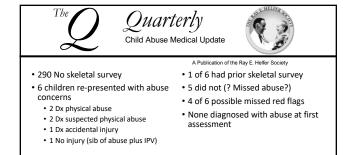
- High risk, non-skull Fx

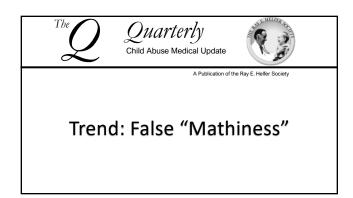
		e <i>rterly</i> se Medical Up	odate	A STATE OF STATE	
			ication of the Ray E	,	
	est characteristics of "The Triad," "The Ontario Triad," ar) vs. independently witnessed non-AHT (n=38') who und			admitted or indepe	ndently witnessed
	Patients presenting with	Sensitivity (95% CI)	Specificity (95% CI)	PPV (95% CI)	NPV (95% CI)
A	Any acute encephalopathy ¹	0.74 (0.60-0.84)	0.47 (0.31-0.64)	0.68 (0.55-0.79)	0.55 (0.37-0.71)
в	Any subdural hemorrhage(s) or collection(s)	0.95 (0.84-0.99)	0.34 (0.20-0.51)	0.68 (0.57-0.78)	0.81 (0.54-0.95)
С	Dense, extensive retinal hemorrhages ²	0.63 (0.49-0.75)	0.82 (0.65-0.92)	0.84 (0.69-0.93)	0.60 (0.45-0.73)
D	The absence of signs of impact ³	0.39 (0.26-0.52)	0.71 (0.54-0.84)	0.67 (0.48-0.81)	0.44 (0.31-0.57)
A+B+C	"The Triad"	0.51 (0.37-0.64)	0.82 (0.65-0.92)	0.81 (0.63-0.91)	0.53 (0.39-0.66)
B+C+D	"The Ontario Triad"	0.32 (0.20-0.45)	0.95 (0.81-0.99)	0.90 (0.67-0.98)	0.48 (0.36-0.60)
A+B+C+D	"The Triad" AND "The absence of signs of impact3"	0.28 (0.17-0.42)	0.95 (0.81-0.99)	0.89 (0.64-0.98)	0.47 (0.35-0.58)
^a Defined admission.		e of injury, during tra	nsport, in the Emerge	ency Department, o	or prior to hospit
	hemorrhage(s) described by an ophthalmologist as de-	nse, extensive, coverin	g a large surface area	, and/or extending	to the ora serrata




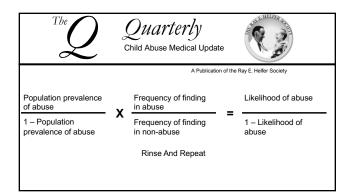


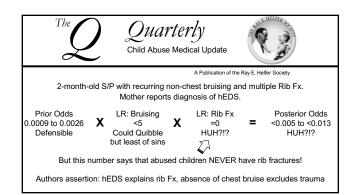


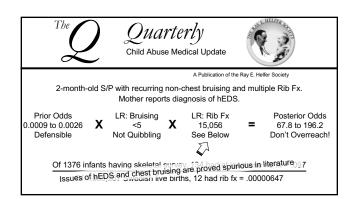





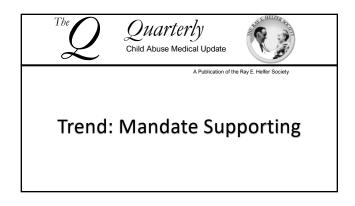


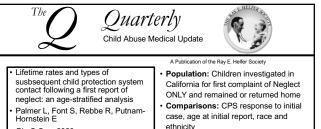














- PLoS One, 2023
- https://doi.org/10.1371/journal.pone.02 83534

Outcome: Repeat contact with CPS due to new complaint after initial case closed

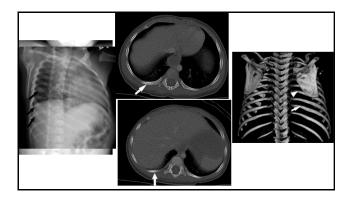








- CT identified 112 rib fractures vs 42 on initial skeletal survey
- CT identified rib fracture on 19 children vs 13 on skeletal survey
- Vs posteriolateral or lateral Don't discuss <u>acute</u> vs healing
- F/U skeletal survey picked up fractures on 3 add'l kids (3 still missed)



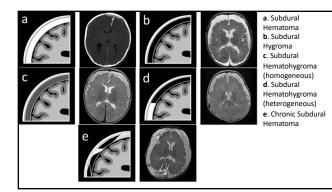


- Characterization of subdural collections in initial neuroimaging of abusive head trauma: Implications for forensic age diagnostics and clinical decision-making
- Hahnemann ML, Kronsbein K, Karger B, et al *Eur J Radiol*, 2022
- https://doi.org/10.1016/j.ejrad.2022.11
 0652


A Publication of the Ray E. Helter Society **Population:** 56 children diagnosed with "shaken baby syndrome" in three hospital based medical-legal institutes in Germany

- Indication: Confessed abuse
- Comparison: Absent confession
- **Outcome:** Distribution and appearance of subdural collection on CT or MRI,

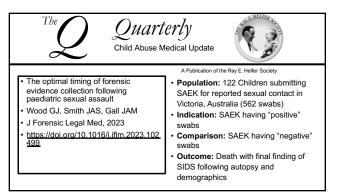
presence of other findings



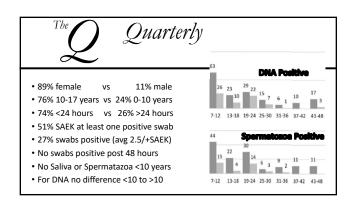




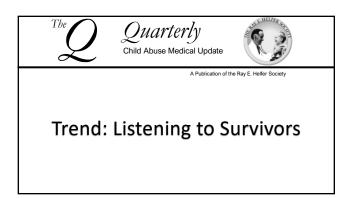


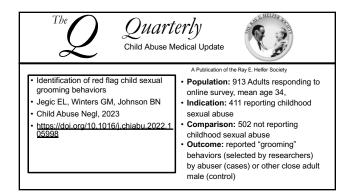












	CSA	Non-CSA		
	N (%)	N (%)	X^2	OR
Victim Selection				
Compliant/trusting	258 (65.48)	372 (77.02)	13.71***	0.571
Low self-esteem	251 (62,75)	169 (34.99)	66.50***	3.13
Lonely/isolated	157 (39.75)	108 (22.13)	31.42***	2.32
Troubled	114 (29.01)	66 (13.64)	30.48***	2.58
Needy	63 (15.91)	42 (8.68)	10.16**	1.99
Unwanted/unloved	167 (42.49)	86 (17.66)	64.28***	3.44
Parents not resources	154 (39.09)	70 (14.55)	67.16***	3.76
Single mother/need "father figure"	73 (18.16)	70 (14.34)	2.10	1.32
Lack of supervision	135 (33.83)	42 (8.55)	86.72***	5.46
Gaining Access and Isolation				
Involvement in youth-serving organizations	35 (8.62)	203 (41.51)	121.27***	0.13
Manipulate family	99 (24,75)	39 (8.01)	45.59***	3.77
Activities alone with children	228 (58.61)	141 (29.31)	74.39***	3.41
Overnight stays/outings	60 (15.19)	50 (10.33)	4.26*	1.55
Separate child from peers and family	114 (29.38)	10 (2.08)	128.64***	19.54
Trust Development				
Charming/nice/likable	285 (72.15)	355 (74.74)	0.61	0.88
Insider status/good reputation	82 (20.87)	143 (30.3)	9.43**	0.611
Affectionate/loving	213 (55.04)	180 (38,71)	22.01***	1.94
Giving the child attention	226 (57.65)	138 (29.61)	67.38***	3.23
Favoritism	125 (33,42)	76 (16,17)	33.22***	2.6
Compliments	193 (51.19)	186 (39.91)	10.26**	1.58
Spending time with child	185 (47.8)	159 (33.97)	16.28***	1.78
Engage in childlike activities	140 (35.9)	144 (30.44)	2.64	1.28
Rewards/privileges	96 (24.43)	91 (19.16)	3.23	1.36
Provided drugs and/or alcohol	64 (16)	19 (3.96)	35.64***	4.61

Provided drugs and/or alcohol	64 (16)	19 (3.96)	35.64***	4.61
Desensitization to Sexual Content and				
Physical Touch				
sk about sexual experience/relationships	115 (29.11)	29 (6.05)	81.98***	6.36
Talk about sexual things they did	108 (27.69)	19 (3.97)	95.08***	9.25
Inappropriate sexual language	138 (35.94)	43 (9)	91.56***	5.66
Sexual education	90 (23.2)	34 (7.14)	43.52***	3.92
Accidental touching	143 (37.63)	13 (2.71)	171.86***	21.6
Watch the child undressing	78 (20.74)	11 (2.3)	74.91***	11.11
Exposing naked body	169 (44.71)	14 (2.94)	216.28***	26.64
Show child pornography	46 (11.7)	8 (1.66)	35.91***	7.82
Seemingly innocent contact	182 (48.79)	49 (10.34)	153.7***	8.24
Increasing sexual touching	156 (42.39)	10 (2.09)	211.99***	34.37
Post-Abuse Maintenance				
Told not to tell anyone	168 (44.21)	8 (1.67)	232.78***	46.46
Encouraging secrets	118 (31.98)	15 (3.14)	128.68***	14.47
I love you/you're special	140 (36.55)	77 (16.28)	44.9***	2.96
Rewards/bribes	44 (11.43)	8 (1.67)	34.23***	7.58
Persuaded it was acceptable behavior	134 (35.45)	53 (11.35)	69.02***	4.28
Misstated moral standards	98 (26.56)	3 (0.63)	130.06***	56.7
Victim made to feel responsible	52 (13.83)	7 (1.47)	47.88***	10.73
Threats of abandonment/rejection	57 (14.47)	9 (1.89)	46.85***	8.76

Youth directed child sexual abuse prevention curricula?Parent directed child sexual abuse prevention curricula?



